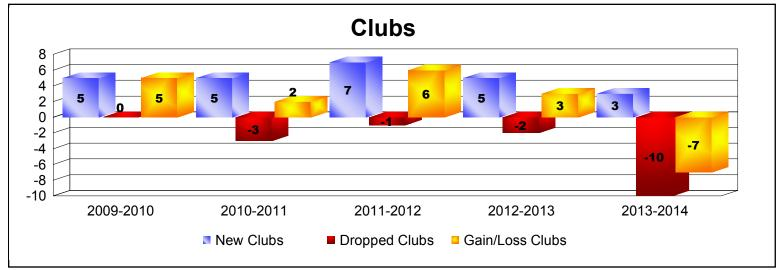
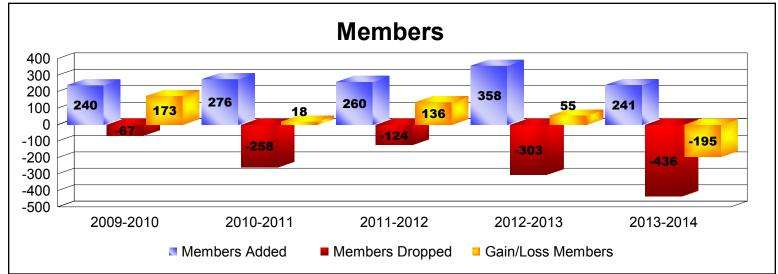
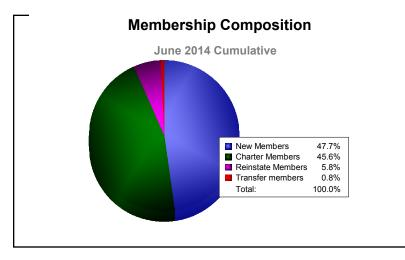
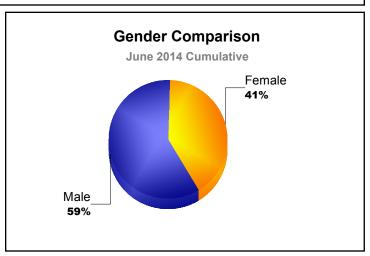
District 132 As of June 2014 Cumulative

Year	New Clubs	Dropped Clubs	Gain/ Loss Clubs	New Members	Charter Members	Reinstate Members	Transfer Members	Total Member Added	Total Members Dropped	Gain/ Loss Members
2009-2010	5	0	5	113	123	4	0	240	-67	173
2010-2011	5	-3	2	124	109	43	0	276	-258	18
2011-2012	7	-1	6	82	156	22	0	260	-124	136
2012-2013	5	-2	3	138	126	93	1	358	-303	55
2013-2014	3	-10	-7	115	110	14	2	241	-436	-195
Average	5	-3	2	114	125	35	1	275	-238	37









MBR0065 Page 1 of 1 9/2/2014 12:31:50PM